## Master the Mini Method for Clarinet: A Comprehensive Guide for Beginners and Intermediate Players

Embark on a transformative musical odyssey with the Mini Method for Clarinet, an acclaimed pedagogical masterpiece revered by novice and intermediate clarinetists globally. This meticulously crafted guidebook serves as an indispensable companion, guiding you through the intricacies of clarinet technique and equipping you with the foundational skills necessary to elevate your musical expression.

	Mini-met	hod for clarinet: BOOK 1: English by V.S. Alexander
MINI-METHOD FOR COORDER CO		4.1 out of 5
CLARINET	Language	: English
	File size	: 6562 KB
	Screen Reader: Supported	
	Print length	: 92 pages
	Paperback	: 80 pages
	Item Weight	: 2.39 ounces
	Dimensions	: 5.5 x 0.17 x 8.25 inches



#### Chapter 1: Embarking on the Clarinet Journey

Take your first steps into the enchanting world of clarinet playing with an exploration of the instrument's components and assembly. Discover the proper embouchure and breathing techniques, laying the groundwork for a resonant and expressive sound. Learn to navigate the fingerings and basic scales, unlocking the gateway to a vast repertoire of melodies.




**Practice Tip:** Dedicate 15-20 minutes each day to mastering these foundational elements. Consistency and patience are key to building a solid technical foundation.

#### **Chapter 2: Refining Your Clarinet Technique**

Immerse yourself in the art of tonguing, articulation, and dynamics, gaining control over the nuances of phrasing and expression. Explore advanced fingerings and scales, expanding your technical proficiency and enabling you to tackle more demanding pieces. Learn to interpret musical symbols and follow tempo markings, unlocking the secrets of musical notation.

- Tonguing and Articulation: Master the various tonguing techniques, including single, double, and triple tonguing, to enhance your rhythmic precision and articulation.
- Dynamics and Phrasing: Discover the power of dynamics and phrasing to convey emotions and create musical depth. Learn to control volume, crescendo, diminuendo, and articulation to bring your performances to life.
- Advanced Fingerings and Scales: Expand your technical boundaries with advanced fingerings and scales, unlocking a wider range of musical possibilities and increasing your演奏技巧.



**Practice Tip:** Break down complex passages into smaller sections and practice them individually. Gradually increase the tempo as you gain confidence, building speed and accuracy.

#### Chapter 3: Embracing Musical Expression

Delve into the realm of musical expression, exploring vibrato, trills, and ornamentation to add depth and character to your playing. Learn to interpret musical styles and genres, understanding the nuances of classical, jazz, and folk clarinet performance. Discover the art of improvisation, unleashing your creativity and spontaneity.

- Vibrato, Trills, and Ornamentation: Enhance your演奏技巧 with vibrato, trills, and ornamentation, adding expressive nuances to your music.
- Musical Styles and Interpretation: Explore the diverse world of musical styles, learning to interpret and perform classical, jazz, and folk clarinet pieces with authenticity.
- Improvisation: Unleash your creativity through improvisation, developing the ability to create spontaneous and expressive musical ideas.



**Practice Tip:** Listen to recordings of great clarinet players and analyze their techniques. Emulate their phrasing, dynamics, and ornamentation to refine your own musical expression.

#### **Chapter 4: Clarinet Care and Maintenance**

Preserve the beauty and longevity of your clarinet with proper care and maintenance. Learn to assemble and disassemble the instrument correctly, ensuring optimal playing condition. Discover the importance of regular cleaning and oiling, protecting your clarinet from wear and tear. Understand the signs of common clarinet problems and how to address them effectively.

- Assembly and Disassembly: Master the proper techniques for assembling and disassembling your clarinet, ensuring no damage occurs.
- Cleaning and Oiling: Regularly clean your clarinet to remove moisture and debris, and apply oil to the key mechanisms to prevent wear and sticking.
- Troubleshooting Common Problems: Learn to identify and resolve common clarinet problems, such as sticky keys, stuck pads, and cracked joints.




**Practice Tip:** Develop a regular maintenance routine for your clarinet, including daily cleaning and monthly oiling. This proactive approach will extend the life of your instrument and ensure optimal performance.

Embracing the Mini Method for Clarinet is an empowering journey that will transform your clarinet playing abilities. With dedication and perseverance, you will master the technical foundations, refine your演奏技巧, and unlock your musical expression. This comprehensive guide is your trusted companion, providing invaluable insights and practical exercises that will elevate your musical journey to new heights. Embrace the joy of clarinet playing and let the music flow through you.

Visit the Clarinet Institute for additional resources and online clarinet lessons.

#### Mini-method for clarinet: BOOK 1: English by V.S. Alexander




🚖 🚖 🚖 🚖 4.1 out of 5			
Language	: English		
File size	: 6562 KB		
Screen Reader: Supported			
Print length	: 92 pages		
Paperback	: 80 pages		
Item Weight	: 2.39 ounces		
Dimensions	: 5.5 x 0.17 x 8.25 inches		

DOWNLOAD E-BOOK []



# Will You Ever Pee Alone Again? The Future of Bathroom Technology

The bathroom has long been a place of privacy and solitude. But as technology advances, it's becoming increasingly likely that our bathrooms will become more social...



### Nine Years Among the Indians 1870-1879: Witnessing Their Culture, Traditions, and Hardships

In the annals of American history, the period from 1870 to 1879 witnessed a tumultuous chapter in the relationship between Native American tribes and the United...