
Strategies and Resources for English Teachers: Enhancing Student Learning and Retention

As an English teacher, it's imperative to develop effective strategies and utilize valuable resources that enhance student learning and foster longterm retention of new concepts. This comprehensive guide will provide you with practical insights, research-backed methods, and handpicked resources tailored specifically for English teachers of children who wish to empower their students in their language learning journey.


1. Active Learning: Engaging Students in Hands-On Experiences

Moving beyond passive lectures, incorporate active learning techniques that actively involve students in the learning process. This approach fosters deeper understanding and promotes critical thinking skills. Consider implementing:



39 ESL Vocabulary Activities: For English Teachers of Kids (7+) Who Want to Help Students Learn and Retain New Vocab Words Easily (Teaching ESL Grammar and Vocabulary to Children) by Jackie Bolen

★ ★ ★ ★ 4 .5	out of 5
Language	: English
Paperback	: 38 pages
Item Weight	: 4 ounces
Dimensions	: 8.5 x 0.09 x 11 inches
File size	: 1096 KB
Text-to-Speech	: Enabled
Screen Reader	: Supported
Enhanced typesetting	g: Enabled
Word Wise	: Enabled



- Interactive discussions: Facilitate lively classroom debates and discussions that encourage students to share their perspectives and engage with the subject matter.
- Hands-on projects: Design creative projects, such as storytelling, creative writing, or role-playing activities, that provide students with practical applications of their learning.
- Simulations and games: Incorporate simulations and games into your lessons to create an engaging and interactive learning environment.

2. Differentiated Instruction: Tailoring Instruction to Individual Needs

Recognize that every student has unique learning styles and needs. Employ differentiated instruction to provide customized learning experiences that cater to each student's strengths and challenges. Consider:

- Leveled reading groups: Group students based on their reading abilities and provide them with targeted instruction and materials.
- Choice boards: Offer students a range of activities and assignments to choose from, allowing them to select tasks that align with their interests and learning styles.

 Flexible grouping: Create flexible learning groups that allow students to collaborate and learn from each other based on specific skills or interests.

3. Technology Integration: Leveraging Digital Tools for Engagement

Harness the power of technology to supplement traditional teaching methods and enhance student engagement. Explore incorporating:

- Interactive whiteboards: Utilize interactive whiteboards for collaborative brainstorming, presentations, and interactive lessons.
- Educational apps and software: Integrate educational apps and software into your lessons to provide students with interactive learning experiences and personalized feedback.
- Online platforms: Utilize online platforms for discussions, assignments, and assessments, fostering communication and collaboration beyond the classroom.

4. Assessment for Learning: Using Data to Inform Instruction

Employ assessment as a tool for learning, not just for grading. Use data to identify areas where students need additional support and adjust your instruction accordingly. Consider:

- Formative assessments: Conduct regular formative assessments, such as quizzes, exit tickets, and observations, to provide ongoing feedback and identify areas for improvement.
- Self-reflections: Encourage students to engage in self-reflections on their learning, helping them identify their strengths and areas for growth.

 Data analysis: Analyze assessment data to track student progress, identify trends, and make informed decisions about your instruction.

5. Collaborative Learning: Fostering Teamwork and Peer Support

Create a collaborative learning environment where students work together to achieve shared goals. This approach promotes communication, problemsolving, and critical thinking skills. Implement:

- **Group projects:** Assign group projects that require students to work together, share ideas, and present their findings.
- Peer review: Provide students with opportunities to review and provide feedback on each other's work, fostering constructive criticism and peer support.
- Learning circles: Facilitate learning circles where students take turns leading discussions and sharing knowledge with their peers.

6. Home-School Connection: Bridging the Gap between Class and Home

Establish a strong home-school connection to reinforce learning beyond the classroom. Communicate with parents or guardians regularly and provide them with resources and support to continue their child's learning journey at home. Consider:

- Regular communication: Send out newsletters or use online platforms to keep parents informed about class activities and upcoming events.
- Home-learning activities: Provide parents with suggested activities and resources that they can use to support their child's learning at

home.

 Parent-teacher conferences: Schedule regular parent-teacher conferences to discuss students' progress and address any concerns or provide support.

7. Reflection and Professional Development: Continuous Improvement for Teachers

Engage in ongoing reflection and professional development to enhance your teaching practices and stay up-to-date with the latest in education. Consider:

- Reflective journaling: Regularly reflect on your teaching practices, identifying areas for improvement and setting goals for professional growth.
- Workshops and conferences: Attend workshops and conferences to learn about new strategies, resources, and research-based best practices.
- Collaboration with colleagues: Collaborate with other English teachers to share ideas, discuss challenges, and learn from each other's experiences.


8. Resources for English Teachers: A Treasure Trove for Learning and Teaching

Take advantage of the wealth of resources available to English teachers, including:

 Professional organizations: Join professional organizations such as the National Council of Teachers of English (NCTE) for access to resources, publications, and professional development opportunities.

- Online resources: Explore online resources such as ReadWorks, Newsela, and Khan Academy for free lesson plans, articles, and educational videos.
- Public libraries: Utilize public libraries for access to a vast collection of books, audiobooks, and online resources that can supplement your teaching and provide students with additional reading materials.

By implementing these strategies, leveraging technology, engaging in assessment for learning, fostering collaborative environments, bridging the home-school connection, reflecting on your practices, and utilizing valuable resources, you can create a dynamic and engaging learning experience for your students. Remember, the journey of teaching and learning is a continuous one, filled with opportunities for growth, innovation, and the joy of empowering young minds in their language learning adventure.



39 ESL Vocabulary Activities: For English Teachers of Kids (7+) Who Want to Help Students Learn and Retain New Vocab Words Easily (Teaching ESL Grammar and Vocabulary to Children) by Jackie Bolen


🚖 🚖 🚖 🌟 4.5 out of 5	
Language	: English
Paperback	: 38 pages
Item Weight	: 4 ounces
Dimensions	: 8.5 x 0.09 x 11 inches
File size	: 1096 KB
Text-to-Speech	: Enabled
Screen Reader	: Supported
Enhanced typesetting	g: Enabled
Word Wise	: Enabled
Lending	: Enabled
Print length	: 76 pages





Will You Ever Pee Alone Again? The Future of Bathroom Technology

The bathroom has long been a place of privacy and solitude. But as technology advances, it's becoming increasingly likely that our bathrooms will become more social...



Nine Years Among the Indians 1870-1879: Witnessing Their Culture, Traditions, and Hardships

In the annals of American history, the period from 1870 to 1879 witnessed a tumultuous chapter in the relationship between Native American tribes and the United...